Comparative Market Analysis





18 LYNTON STREET MOUNT HAWTHORN WA 6016

Prepared on 21st May 2025



Patrick Leclezio CAPORN YOUNG ESTATE AGENTS PTY

1/28 STATION STREET COTTESLOE WA 6011 m: 0437600392

patrick@cyproperty.com.au



Subject Property

18 LYNTON STREET MOUNT HAWTHORN WA 6016

3 🚍 2 😓 2 🞧 342m² 🗔 205m² ∏



Your Property History

- 21 May, 2025 Listed for sale as New To Market
- 2 May, 2016 Sold for \$940,000
- 20 Jan, 2016 Listed for sale as Not Disclosed
- 30 Sep, 2009 DA of House/Single Dwell for \$367,758
- 8 Feb, 2009 Sold for \$383,000



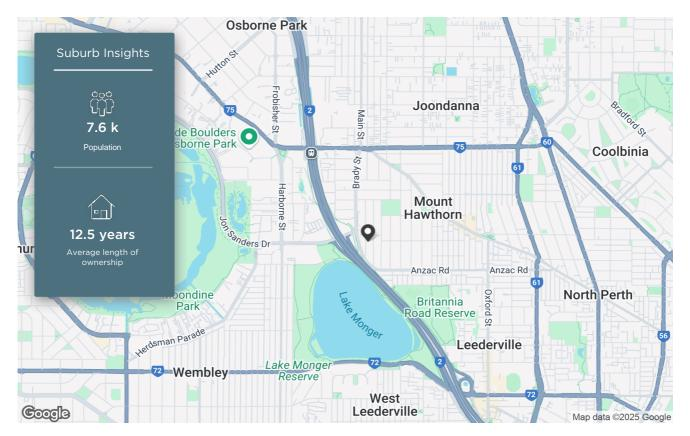
Introducing Patrick Leclezio

A natural relationship builder with a background in logistics, dentistry, and medical research, Patrick is passionate about helping people achieve their real estate goals. Working with enthusiasm and care in everything he does, Patrick has developed a reputation for exceptional results. He is fully committed to his clients and works strategically to get them the best possible outcome.



Mount Hawthorn

Demographic



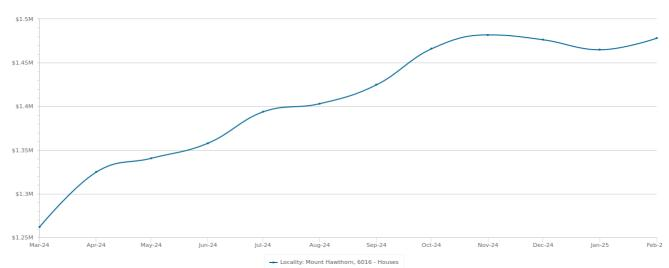
The size of Mount Hawthorn is approximately 2.4 square kilometres. It has 9 parks covering nearly 2.5% of total area. The population of Mount Hawthorn in 2011 was 7,357 people. By 2016 the population was 7,558 showing a population growth of 2.7% in the area during that time. The predominant age group in Mount Hawthorn is 40-49 years. Households in Mount Hawthorn are primarily couples with children and are likely to be repaying \$3000 - \$3999 per month on mortgage repayments. In general, people in Mount Hawthorn work in a professional occupation. In 2011, 68.4% of the homes in Mount Hawthorn were owner-occupied compared with 71.9% in 2016. Currently the median sales price of houses in the area is \$1,525,000.

HOUSEHOLD STRU	JCTURE	HOUSEHOLD OCC	UPANCY	HOUSEHOLD	INCOME	AG	iΕ
TYPE	%	TYPE	%	TYPE	%	TYPE	%
Childless Couples	32.4	Owns Outright	28.6	0-15.6K	3.4	0-9	16.9
Couples with Children	54.6	Purchaser	43.3	15.6-33.8K	9.8	10-19	11.1
Single Parents	10.9	Renting	25.8	33.8-52K	6.8	20-29	11.5
Other	1.8	Other	0.5	52-78K	8.8	30-39	16.4
		Not Stated	1.8	78-130K	19.8	40-49	17.8
				130-182K	13.2	50-59	13.0
				182K+	28.3	60-69	7.3
						70-79	3.5
						80-89	2.1
						90-99	0.5



Recent Market Trends

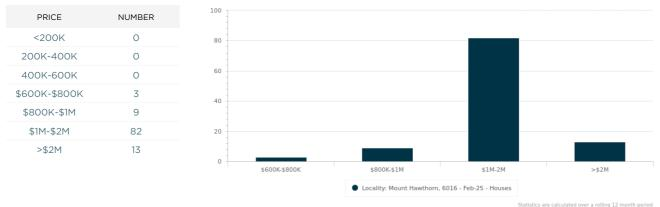
Median Value - 12 Months (House)



Statistics are calculated at the end of the displayed month

PERIOD	PROPERTIES SOLD	MEDIAN VALUE	GROWTH	DAYS ON MARKET	LISTINGS	ASKING RENT
Feb 2025	13	\$1,478,014	0.9% 🔺	10	16	\$800
Jan 2025	3	\$1,464,803	-0.8% 🔻	11	14	\$800
Dec 2024	10	\$1,476,273	-0.4% 🔻	10	16	\$800
Nov 2024	9	\$1,481,906	1.1% 🔺	9	22	\$800
Oct 2024	9	\$1,465,893	2.9% 🔺	10	21	\$800
Sep 2024	7	\$1,424,692	1.5% 🔺	10	17	\$850
Aug 2024	9	\$1,403,095	0.7% 🔺	10	15	\$850
Jul 2024	9	\$1,393,715	2.6% 🔺	10	26	\$850
Jun 2024	8	\$1,357,859	1.3% 🔺	10	16	\$850
May 2024	7	\$1,340,600	1.2%	11	19	\$850
Apr 2024	15	\$1,324,834	5.0% 🔺	12	22	\$790
Mar 2024	8	\$1,262,014	-0.2% 🔻	14	15	\$770

Sales by Price - 12 months (House)

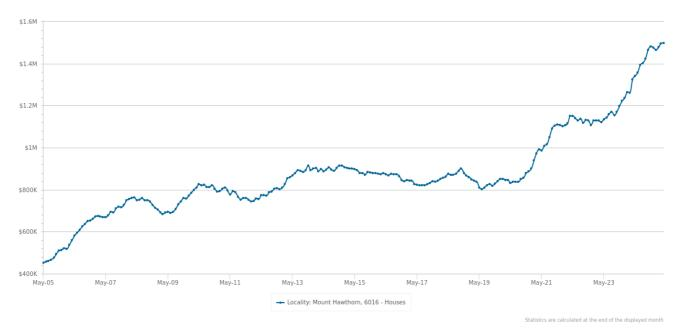


© Copyright 2025 RP Data Pty Ltd trading as CoreLogic Asia Pacific (CoreLogic). All rights reserved.



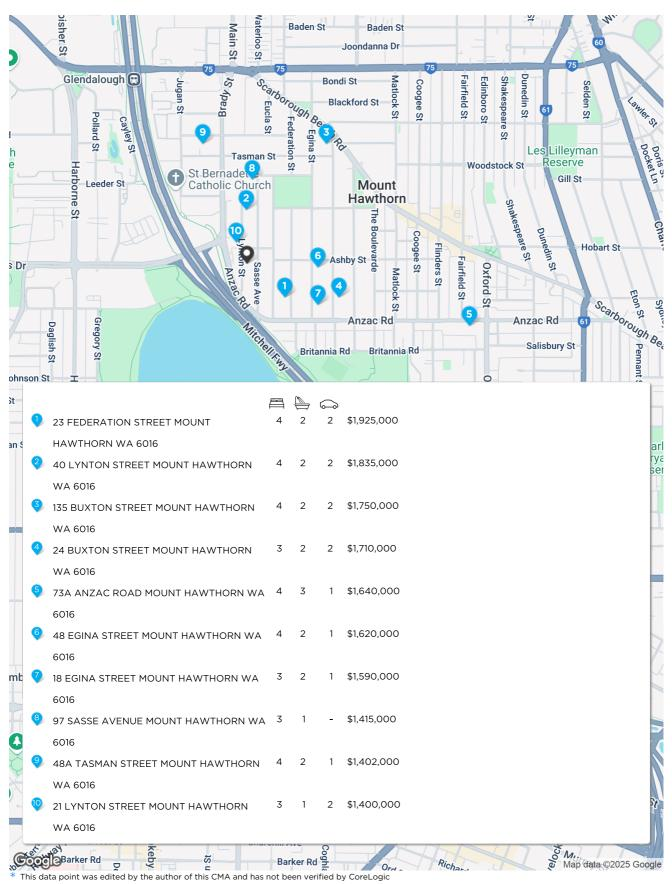
Long Term Market Trends

Median Value - 20 Years (House)



PERIOD	PROPERTIES SOLD	MEDIAN VALUE	GROWTH	DAYS ON MARKET	LISTINGS	ASKING RENT
2025	107	\$1,499,246	13.2%	10	101	\$820
2024	110	\$1,324,834	18.1% 🔺	14	120	\$790
2023	103	\$1,122,048	-2.5% 🔻	14	112	\$650
2022	97	\$1,150,461	15.9% 🔺	8	107	\$625
2021	101	\$992,449	17.3% 🔺	15	126	\$525
2020	89	\$846,310	1.0% 🔺	53	114	\$470
2019	82	\$837,759	-2.7% 🔻	24	128	\$480
2018	112	\$861,050	4.0% 🔺	24	138	\$450
2017	100	\$827,690	-5.9% 🔻	31	134	\$470
2016	95	\$879,345	-2.3% 🔻	34	149	\$500
2015	110	\$899,904	0.1%	20	132	\$550
2014	110	\$898,855	4.7% 🔺	13	130	\$580
2013	126	\$858,873	13.7% 🔺	25	135	\$600
2012	101	\$755,547	-5.0% 🔻	51	135	\$480
2011	113	\$795,187	-2.0% 🔻	16	145	\$430
2010	137	\$811,236	17.5% 🔺	17	140	\$420
2009	84	\$690,461	-9.6% 🔻	61	137	\$420
2008	127	\$763,535	14.2% 🔺	30	132	\$370
2007	137	\$668,630	19.7% 🔺	12	135	\$322
2006	156	\$558,520	24.1%	19	124	\$250





Map: Comparable Sales

© Copyright 2025 RP Data Pty Ltd trading as CoreLogic Asia Pacific (CoreLogic). All rights reserved.



23 FEDERATION STREET	MOUNT HA	WTHORN WA 601	16	Sold	\$1,925,000
A CONTRACTOR OF THE SAME	🛱 4 😓 :	2 🞧 2 🗋 491m ²	[] 202	2. 102	
	Year Built	2015	DOM	64	
	Sold Date	24-Nov-24	Distance	0.26km	
	First Listing	OFFERS			
	Last Listing	UNDER CONTRAC	Т		

Notes from your agent

Much bigger block, slightly newer build (2015), high spec, 4th bedroom is actually 2nd living room, 33-37 course ceilings

40 LYNTON STREET MOL	JNT HAWTH	IORN WA 6016		Sold	\$1,835,000
	🛱 4 👆 : Year Built	2 🞧 2 🗋 377m ² 2013	문 234 DOM	m² 29	
	Sold Date	19-Feb-25	Distance	0.25km	
	First Listing	OFFERS			
	Last Listing	UNDER OFFER			

Notes from your agent

Slightly bigger block, slightly further from freeway, 4 beds plus Media room plus Bed 5/study.



Notes from your agent

Much bigger block, near Scarborough Beach Road, single storey, 4 beds + study + 2nd living room, double carport

4 BUXTON STREET MOL	JNT HAWTH	IORN WA 6016		Sold	\$1,710,000
A	🛱 3 👆 2 Year Built	2 🚗 2 🗔 491m² 1938	[]] 118m DOM	1 ² 25	
	Sold Date	03-Mar-25	Distance	0.48km	
	First Listing	OFFERS INVITED			
CoreLogic	Last Listing	UNDER OFFER			

Notes from your agent

ed Sale * This data point was edited by the author of this CMA and has not been verified by CoreLogic

Sold

0.69km

69

220m²

DOM

Distance

\$1,750,000



Much bigger block, renovated 1930s character home, single storey, big backyard, further east from freeway, closer to cafe strip

73A ANZAC ROAD MOU	NT HAWTHC	0RN WA 6016		Sold	\$1,640,000
	🛱 4 😓 :	3 🞧 1 🗋 310m ²	F] 206i	m²	
	Year Built	2014	DOM	5	
	Sold Date	17-Feb-25	Distance	1.13km	
	First Listing	OFFERS			
	Last Listing	Under Offer			

Notes from your agent

Newer build, slightly smaller block, very close to Oxford St, rear house on battleaxe block, single garage, small swimming pool

48 EGINA STREET MOUN	ІТ НАМТНО	RN WA 6016		Sold	\$1,620,000
	🛱 4 😓 i	2 🞧 1 🗔 306m²	[]] 202	m²	
	Year Built	2021	DOM	35	
	Sold Date	17-Dec-24	Distance	0.35km	
	First Listing	OFFERS INVITED			
	Last Listing	UNDER OFFER			

Notes from your agent

Newer build, smaller block, smaller build area, smaller rooms, single garage, closer to cafe strip

18 EGINA STREET MOUN	T HAWTHOP	RN WA 6016		Sold	\$1,590,000
	🛱 3 😓 2	2 🞧 1 🗋 491m ²	🖓 156r	n²	
	Year Built	1988	DOM	152	
	Sold Date	29-Nov-24	Distance	0.41km	
	First Listing	Set Date Sale!			
	Last Listing	UNDER OFFER!			

Notes from your agent

Much bigger block, sold 6 months ago, renovated single storey 80s house, single carport (no garage).



97 SASSE AVENUE MOU				Sold	\$1,415,000
	🛱 3 🜦 Year Built		円 149 DOM	m² 14	
	Sold Date		Distance	0.4km	
	First Listing	From \$1.495k			
	Last Listing	UNDER OFFER*			
Notes from your agent					

Slightly bigger block, no garage, renovated character home, only 1 bathroom + powder room & separate laundry. Similar location, slightly further from the freeway.

🤏 48A TASMAN STREET M	OUNT HAW	THORN WA 6016		Sold	\$1,402,000
	🛱 4 😓 : Year Built	2 ⇔ 1 ⊑ 320m ² 2015	[] 208 DOM	m² 19	
	Sold Date		Distance	0.61km	
	First Listing	OFFERS INVITED			
	Last Listing	UNDER OFFER			

Notes from your agent

Rear house on battleaxe block, close to freeway. Slightly newer build, slightly smaller block. 4th bed is more of a study. Single garage. Overall inferior.

Notes from your agent

Single storey, 60s house. Overall inferior.

${igoplus}$ 169 EGINA STREET MOUNT HAWTHORN WA 6016					\$1,386,000
	🛱 3 🚔 Year Built	1 🞧 - 🗋 491m ²	厅 124 DOM	m ² 106	
	Sold Date	19-Feb-25	Distance	0.91km	
	First Listing	Offers Invited			
	Last Listing	st Listing Under Contract by Susan & Sean*			
Notes from your agent					

Notes from your agent

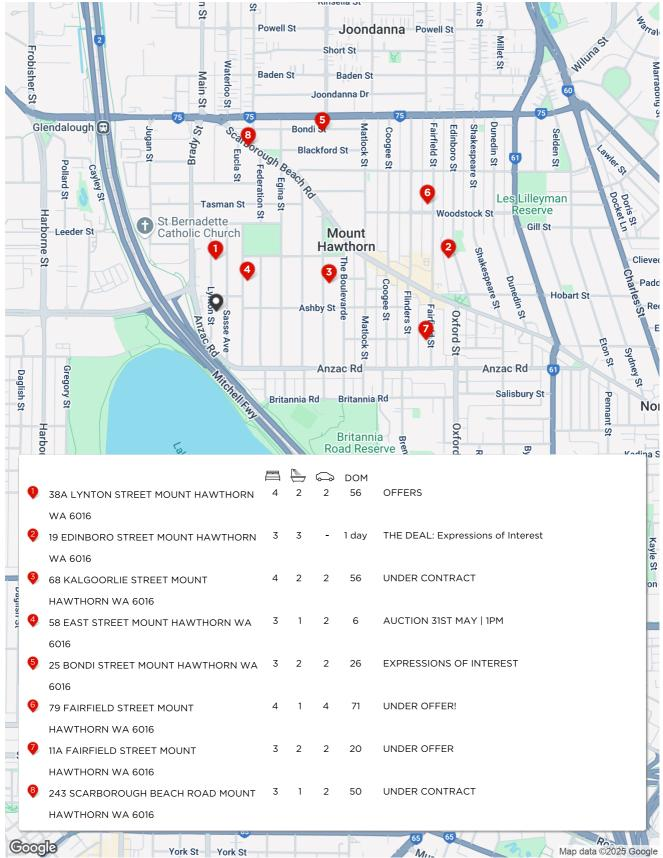
disclosed Sale * This data point was edited by the author of this CMA and has not been verified by CoreLogic



Partially renovated 50s house, between busy roads (Scarborough Beach Road & Green St). Overall inferior.

DOM = Days on market **RS** = Recent sale **UN** = Undisclosed Sale * This data point was edited by the author of this CMA and has not been verified by CoreLogic





Map: Surrounding Listings

st This data point was edited by the author of this CMA and has not been verified by CoreLogic

© Copyright 2025 RP Data Pty Ltd trading as CoreLogic Asia Pacific (CoreLogic). All rights reserved.



Surrounding Listings

38A LYNTON STREET MOUNT HAWTHORN WA 6016



A → 2 → 2 → 345m²
 Year Built 2020
 Listing Date 05-Mar-25
 Listing Price OFFERS

P 228m²DOM56 daysDistance0.24km

Notes from your agent

Under Offer - ask Annie Kowal for price - hidden price:1.5m_2m

P 19 EDINBORO STREET MOUNT HAWTHORN WA 6016



🛱 3 🚔 3 ൢ - 🗓 394m²	🖵 211r	m²		
Year Built 2002	DOM	1 day		
Listing Date 20-May-25	Distance	1.16km		
Listing Price THE DEAL: Expressions of Interest				

Notes from your agent

hidden price: 1.5m_2m. Currently for sale as at Tue-20-May (launched Tue-20-May). Email autoreply Tue-20-May: "we are expecting interest in the Mid - High \$1Ms."

68 KALGOORLIE STREET MOUNT HAWTHORN WA 6016



 Image: A mathematical system
 Image: A mathematical system
 Image: A mathematical system
 Image: A mathematical system

 Year Built
 1998
 DOM
 56 days

 Listing Date
 26-Mar-25
 Distance
 0.56km

 Listing Price
 UNDER CONTRACT
 Image: A mathematical system
 Image: A mathematical system

Notes from your agent

Under Offer - ask Annie Kowal for price - hidden price:1.5m_2m

58 EAST STREET MOUNT HAWTHORN WA 6016



 Image: Second system
 Image: Second system
 Image: Second system
 Image: Second system

 Year Built
 1954
 DOM
 6 days

 Listing Date
 15-May-25
 Distance
 0.21km

 Listing Price
 AUCTION 31ST MAY | 1PM
 IPM

Notes from your agent

hidden price: 1.5m_2m. Currently for sale as at Tue-20-May. Email autoreply Tue-20-May: " At this stage we are indicating interest in the high \$1millions"

DOM = Days on market * This data point was edited by the author of this CMA and has not been verified by CoreLogic



Surrounding Listings

25 BONDI STREET MOUNT HAWTHORN WA 6016



🛱 3 🌦 2 🞧 2 🗔 490m² 170m² Year Built 2017 DOM 26 days Listing Date 25-Apr-25 Distance 1.01km Listing Price EXPRESSIONS OF INTEREST

Notes from your agent Under Offer - ask Karl Butler for price - hidden price:1.5m_2m

79 FAIRFIELD STREET MOUNT HAWTHORN WA 6016



🛱 4 😓 1 🞧 4 🗔 626m² Year Built 1967 Listing Date 11-Mar-25 Listing Price UNDER OFFER!

DOM	71 days			
Distance	1.15km			

Notes from your agent Under Offer - ask Nik Zounis for price - hidden price:1.5m_2m

11A FAIRFIELD STREET MOUNT HAWTHORN WA 6016



🛱 3 😓 2 🞧 2 🛄 270m² 🖓 117m² 2002 Year Built Listing Date 01-May-25

DOM 20 days Distance 1.03km Listing Price UNDER OFFER

Notes from your agent Under Offer - ask Annie Kowal for price - hidden price 1m_1.5m Streetfront on a triplex site

243 SCARBOROUGH BEACH ROAD MOUNT HAWTHORN WA 6016



 \blacksquare 3 \clubsuit 1 \bigcirc 2 \square 524m² 135m² Year Built 1936 DOM 50 days Listing Date 01-Apr-25 Distance 0.81km Listing Price UNDER CONTRACT

Notes from your agent Under Offer - ask Annie Kowal for price - hidden price 1m_1.5m

DOM = Days on market * This data point was edited by the author of this CMA and has not been verified by CoreLogic



Disclaimer

Information contained within this product includes or is derived from the location information data licensed from Western Australian Land Information Authority (WALIA) (2025) trading as Landgate. Copyright in the location information data remains with WALIA. WALIA does not warrant the accuracy or completeness of the location information data or its suitability for any particular purpose.

The Appraisal Amount contained in the report may have been manually provided by the Agent; or may be based on an automated valuation model estimate provided by CoreLogic ('AVM Estimated Value'). AVM Estimated Values are current at the date of the publication only. It is computer generated and is not a professional appraisal of the subject property and should not be relied upon in lieu of appropriate professional advice. The accuracy of the methodology used to develop the AVM Estimated Value, the existence of the subject property, and the accuracy of the AVM Estimated Value and all rule sets provided are estimates based on available data and are not guaranteed or warranted. CoreLogic excludes all liability for any loss or damage arising in connection with the Appraisal Amount and/or AVM Estimated Value.

Whilst all reasonable effort is made to ensure the information in this publication is current, CoreLogic does not warrant the accuracy or completeness of the data and information contained in this publication and to the full extent not prohibited by law excludes all liability for any loss or damage arising in connection with the data and information contained in this publication.