## IntelliVal Automated Valuation Estimate Prepared on 30 January 2024



## 41 Lauder Street Ingle Farm SA 5098

Estimated Value: \$665,000			*	-
Estimated Value Con	fidence:			
Estimated Price Rang \$619,000 - \$71				
Property Attributes:		0-1		
3 1	- 95m <sup>2</sup>			CoreLogic
~	I		<b>₽</b> •	
Year Built	Land Area	Property Type	Land Use	Development Zoning
1970	653m <sup>2</sup>	House	House	Residential

### Sales History

Sale Date	Sale Price	Sale Type
13 Sep 2006	\$195,000	Consideration Represents Whole Interest For Property

Estimated Value as at 29 January 2024. An automated valuation model estimate (Estimated Value) is a statistically derived estimate of the value of the subject property. An Estimated Value must not be relied upon as a professional valuation or an accurate representation of the market value of the subject property as determined by the valuer.

For further information about confidence levels, please refer to the end of this document.

CoreLogic IntelliVal Automated Valuation Estimate



Prepared on 30 January 2024

### Location Highlights



CoreLogic IntelliVal Automated Valuation Estimate



Prepared on 30 January 2024

#### **Recently Sold Properties**









# 10 Leyton Avenue Ingle Farm SA 5098

Sold Price: \$640,000

Sold Date: 30 October 2023

#### Distance from Subject: 0.6km

**Features:** SAHT Conventional, Fair, 5 Main Rooms, Private, 5H DG ALF V SH, 1 Total Floors In Building



109 Maxwell Road Ingle Farm SA 5098

Sold Price: \$607,000

Sold Date: 19 January 2024

Distance from Subject: 0.9km

**Features:** Residential, fullyFenced, payTV, remoteGarage, study, vacuumSystem, Dishwasher



26 Grenada Avenue Ingle Farm SA 5098

Sold Price: \$600,000

Sold Date: 31 August 2023

Distance from Subject: 1km

**Features:** Contemporary, Average, 5 Main Rooms, fullyFenced, payTV, remoteGarage, study, vacuumSystem, Dishwasher,

#### \*Agent Advised

CoreLogic IntelliVal Automated Valuation Estimate



Prepared on 30 January 2024









# 71 Maxwell Road Ingle Farm SA 5098

Sold Price: \$581,000

Sold Date: 16 October 2023

Distance from Subject: 1.3km

**Features:** SAHT Conventional, Average, Residential, 5 Main Rooms, Floorboards, fullyFenced, livingAreas, payTV, remoteGarage,



34 Baloo Street Ingle Farm SA 5098

Sold Price: \$650,000

Sold Date: 30 October 2023

Distance from Subject: 1km

**Features:** SAHT Conventional, Fair, 6 Main Rooms, Private, 5H CP V RM, 1 Total Floors In Building



38 Chapel Road Modbury North SA 5092

Sold Price: \$595,000

Sold Date: 06 June 2023

Distance from Subject: 1.8km

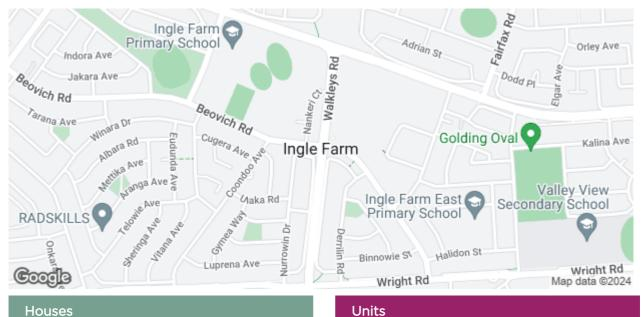
**Features:** Contemporary, Average, Residential, 5 Main Rooms, fullyFenced, payTV, remoteGarage, study, vacuumSystem, Dishwasher,

CoreLogic IntelliVal Automated Valuation Estimate



#### Prepared on 30 January 2024

#### Ingle Farm Insights: A Snapshot



#### Houses

Median Price

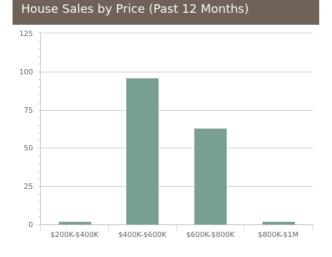
#### \$606,349

	Past Sales	Capital Growth
2023	165	↑ 7.16%
2022	166	↑ 25.41%
2021	180	↑ 19.95%
2020	143	10.50%
2019	158	1.92%

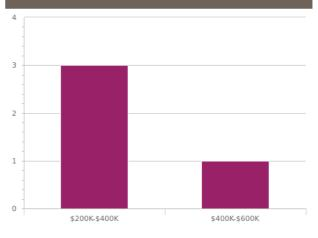
## Median Price

#### \$344,628

	Past Sales	Capital Growth
2023	4	↑ 36.01%
2022	17	↑ 5.65%
2021	7	<b>↑</b> 7.63%
2020	14	↑ 7.46%
2019	5	↓ 0.79%



#### Unit Sales by Price (Past 12 Months)



CoreLogic IntelliVal Automated Valuation Estimate



Prepared on 30 January 2024

#### Disclaimers

This publication reproduces materials and content owned or licenced by RP Data Pty Ltd trading as CoreLogic Asia Pacific (CoreLogic) and may include data, statistics, estimates, indices, photographs, maps, tools, calculators (including their outputs), commentary, reports and other information (CoreLogic Data).

The CoreLogic Data provided in this publication is of a general nature and should not be construed as specific advice or relied upon in lieu of appropriate professional advice.

While CoreLogic uses commercially reasonable efforts to ensure the CoreLogic Data is current, CoreLogic does not warrant the accuracy, currency or completeness of the CoreLogic Data and to the full extent permitted by law excludes all loss or damage howsoever arising (including through negligence) in connection with the CoreLogic Data.

© 2022 Copyright in this information belongs to the South Australian Government and the South Australian Government does not accept any responsibility for the accuracy or completeness of the information or its suitability for purpose.

An Estimated Value is generated (i) by a computer driven mathematical model in reliance on available data; (ii) without the physical inspection of the subject property; (iii) without taking into account any market conditions (including building, planning, or economic), and/or (iv) without identifying observable features or risks (including adverse environmental issues, state of repair, improvements, renovations, aesthetics, views or aspect) which may, together or separately, affect the value.

An Estimated Value is current only at the date of publication or supply. CoreLogic expressly excludes any warranties and representations that an Estimated Value is an accurate representation as to the market value of the subject property.

To the full extent permitted by law, CoreLogic excludes all liability for any loss or damage howsoever arising or suffered by the recipient, whether as a result of the recipient's reliance on the accuracy of an Estimated Value or otherwise arising in connection with an Estimated Value.

#### How to read Estimated Value

The Confidence is based on a statistical calculation as to the probability of the Estimated Value being accurate compared to market value. The available confidence values returned are High, Medium-High, Medium, Medium-Low, and Low. An Estimated Value with a 'High' confidence is considered more reliable than an Estimated Value with a 'Medium-High', 'Medium', 'Medium-Low' or 'Low' confidence. The Confidence is a reflection of the amount of data we have on the property and similar properties in the surrounding areas. Generally, the more data we have for the local real estate market and subject property, the higher the Confidence level will be. Confidence should be considered alongside the Estimated Value.

Confidence is displayed as a coloured coded range with red representing low confidence, through to amber which represents medium confidence to green for higher confidence.

Low	Medium	High

For more information on estimated values: https://www.corelogic.com.au/estimated-value-faqs

If you have any questions or concerns about the information in this report, please contact our customer care team.

Within Australia:1300 734 318Email Us:customercare@corelogic.com.au

CoreLogic IntelliVal Automated Valuation Estimate